V SERIES





VALHALLA 28 BAY CATCH THEM ALL

V-28 Redefines Bay Boat Genre

Valhalla Boatworks (VBW) is writing the next chapter in the history of bay boats with our V-28, bringing levels of quality, attention to detail, fishability and performance never seen before to this genre.

Hull No. 1 – powered by a single 400hp Mercury V10 Verado and no hardtop – received rave reviews upon its debut at the 2024 Atlantic City Boat Show this winter. The kudos continued at the Palm Beach International Boat Show in March, where hull No. 2 (with twin Mercury V8 300s and hardtop) joined its stablemate, the V-29 Hybrid that made its premiere. The dynamic duo didn't disappoint, drawing a steady flow of attendees eager to see the new inshore Viking-built boats.

The size of both the V-28 and V-29 give them a huge edge over the competition, beginning with superior ride quality and extensive range. You get more of everything – horsepower and fuel capacity, storage and interior volume, deck space and fishability, and room for standard and optional equipment.

No matter the species, the V-28 has you covered. She draws only 18", allowing anglers to fish the flats and shallow-water bays. She also has the deadrise and proven double-stepped hull bottom to run out front on calm days to near-shore reefs.

With a maximum horsepower capacity of 600, the new model is available with five different engine packages: single Mercury V10 400hp Verado, twin Mercury V6 225hp 4 stroke, twin Mercury V8 300hp 4 stroke, single Yamaha V8 450hp and twin Yamaha I4 200hp. And with a 130-gallon fuel capacity, the V-28 has excellent range. Heavyduty Dometic hydraulic jack plate(s) are standard, giving this highperformance boat greater versatility.

Like the existing fleet of V Series center consoles, the V-28 Bay utilizes the patented Stepped-V Ventilated Tunnel running surface from Michael Peters Yacht Design that reduces drag while increasing speed, stability and efficiency. The hull's integrated engine setback increases deck space while optimizing maneuverability, efficiency and buoyancy. Twin Blade Series Power-Poles for shallow-water anchoring have been a popular option on the first few boats, as has the Minn Kota Riptide Instinct Quest trolling motor with 60Ah lithium battery and charger installed in a dedicated compartment under the bow casting deck.

Fore and aft casting decks and toekick built into the deck liner and around the console and helm seating module provide the most on-deck space possible. The aft casting deck epitomizes our smart use of space for storage, seating and access to service items. The centerline portion flips up and becomes a comfortable two-person seat with integrated handrails.

Outboard, there are twin 25-gallon insulated live wells. The entire hatch (with seat) lifts 90 degrees to provide access to the lazarette – which is gelcoated white for enhanced visibility and easier maintenance – where you'll find the standard Hooker Sea Chest System, live well and bilge pumps, hydraulic Power-Pole pumps, various manifolds, overboard seacocks and other critical components expertly installed and labeled. The V-28 also features dual in-deck fish boxes that are plumbed to a Whale Gulper pump for overboard discharge.

The recessed black acrylic dash is home to your choice of dual Garmin 19" Multi-Function Displays, dual 16" displays from either Garmin or Simrad, a single 22" Garmin or a single 19" Simrad.

The V-28 and V-29 are available with or without a hardtop. Without the hardtop, a half acrylic or half ProCurve glass windshield are offered. A full ProCurve glass or Costa Clear enclosure or half acrylic or glass windshield are all available with a hardtop. In addition, both models can be equipped with a factory-installed stand-on console with elevated second station, which is the ideal choice for owners looking for a height advantage while sight fishing.

The available hardtop is resin-infused and includes molded-in recessed areas and pods for electronics, lighting, speakers and radar antenna. You can also add Gemlux outriggers. Thanks to an in-house fabricated stainless-steel bezel and helm mount, the teak helm pod with Edson wheel maintains its classic Valhalla/Viking design while incorporating paddle-control technology. The paddles, which extend from each side of the steering column, allow you to control engine trim and jack plate height without taking your hands off the wheel.

The standard helm seating features a polished aluminum leaning post with removable backrest, five rod holders and four cupholders, storage under the seat and a slide-out Yeti cooler. An optional fiberglass module includes top-mounted rod and cupholders and an upholstered bench seat. The aft portion consists of a slide-out Valhalla cooler with padded seat, large tackle drawer and grabrail. The module can also be outfitted with seating from Release Marine or Llebroc, with choices for armrests and flip-up bolsters. (The Release options include teak backrests and armrests.)

Our bay boat has ample space for a private head with easy ingress and egress via a port-side door with friction hinges. There's also excellent access via a two-door panel in the head to the electronics and electrical wiring, which features a color-coded, numbered and labeled wiring system. Like the stern, the bow hides a plethora of storage. Each hatch and lid - with accompanying hardware and gasketing - shows the great level of fit and finish and quality of the Valhalla brand. All forward storage lockers are well-lit and can be used for dry storage, and the outboard lockers can also be utilized as fish boxes with overboard drainage.

The boat's third live well (28 gallons) on centerline features an integrated clear lid. The forward console seat houses an insulated drink box; outboard on each side are dedicated rod lockers with reel pads. Every inch of space is well thought out and used to its fullest potential.

Bottom line: With industry-leading design, engineering, fit, finish and customer service, the V-28 Bay has redefined its class of highperformance inshore boats.

Valhalla Boatworks is a subsidiary of the Viking Yacht Company. Announced in 2019, the Valhalla V Series lineup now includes seven premium center consoles from 28 to 55 feet built with the same quality, attention to detail and high-level engineering as Viking yachts. In addition, the fleet now includes the V-55 Sport Yacht, a luxurious, fast and stylish two-stateroom cruising and entertaining Valhalla.

ARM
































V-28



Stand-on Console Second Station





Stand-on Console Second Station

440

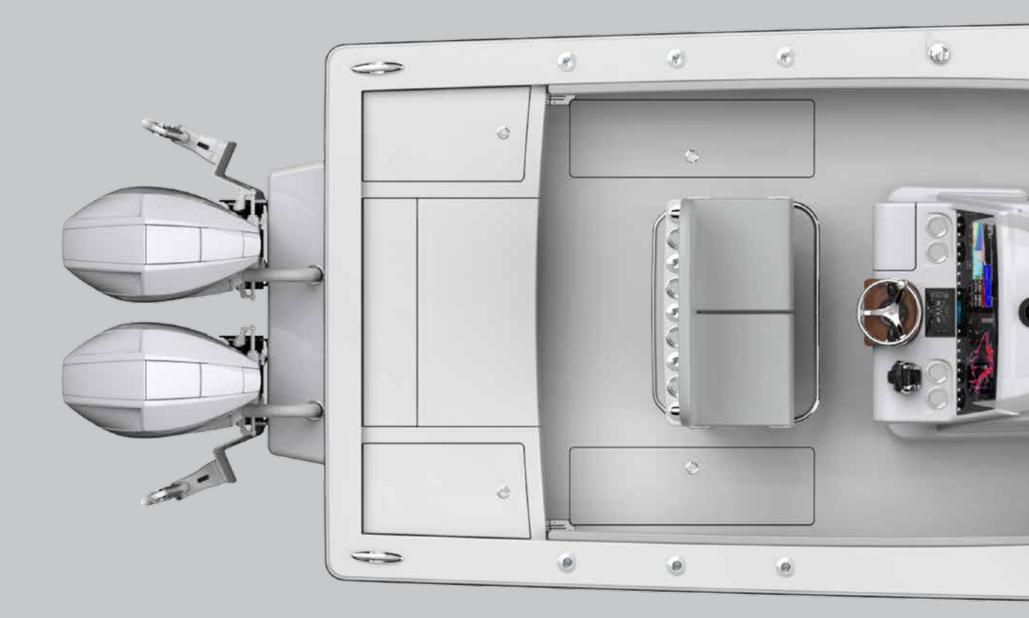
in the

0

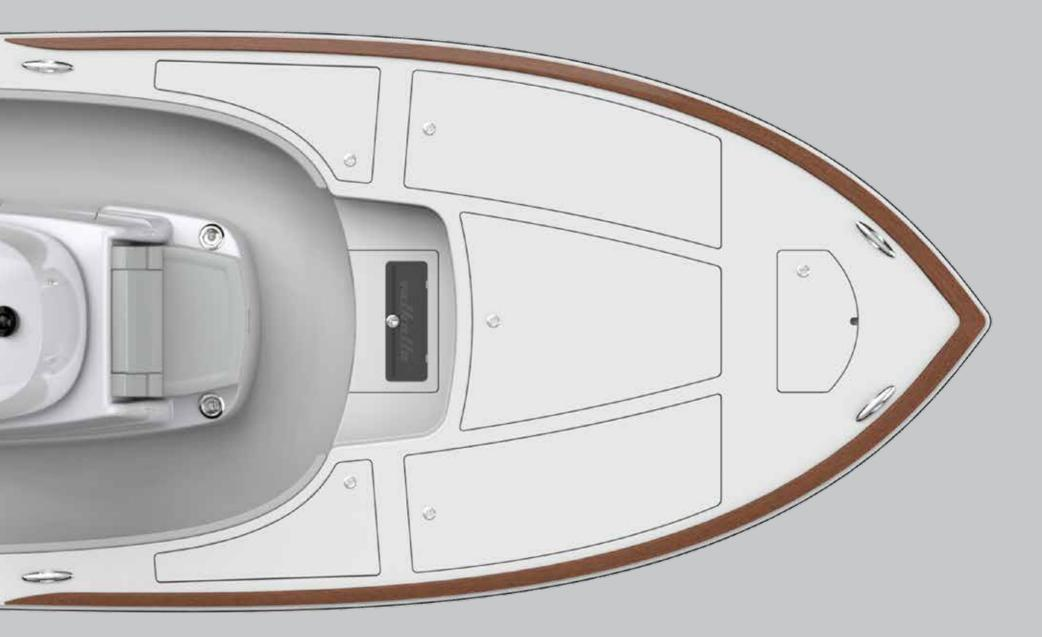
-

-

100



V-28



Construction

- Awlgrip underside of deck
 coaming for improved
 finish
- Blister resistant modified vinylester resin in entire boat
- Forward anchor locker with molded-in anchor shelf, painted Awlgrip finish
- Fresh water tank, polyethylene-30 gallon
- Fuel tank (1) 3/16" 5052 H32 aluminum epoxy finish
- High performance isophthalic gelcoat NPG superior gloss flexibility and outstanding weathering characteristics
- Hull molded fiberglass construction, using closed cell foam core in selected areas for optimized strength and stiffness while minimizing weight
- Hull gelcoat Snow White
- Molded fiberglass aft lazarette liner
- Molded fiberglass cockpit liner with integrated gutter system
- Nonskid for traction and durability
- Patented Michael Peters
 Stepped-V Ventilated
 Tunnel running surface
 designed to reduce drag

while increasing speed, stability and efficiency

- Rub rail, painted white
 with stainless steel insert
- Stainless steel thru-hulls titanium below waterline
- Stringers, infused fiberglass with integrated wire chases
- 316 stainless steel hardware throughout

Mechanical

- Aft bilge pumps (2), connected to float switches for automatic operation and manual operation through ondash Bocatech switches Dometic jack plate(s) with trim paddle on steering
- column
 D/C pressurized freshwater system with freshwater fill on console
- Electric horns, bulkhead style, mounted in console toekick
- Engine trim paddle on steering column
- High water alarm
- Hooker Sea Chest System with high speed pickup and single 2500 variable speed pump with control knob at helm
- Lenco trim tab w/ indicator
- Mid-bilge pump with float
 switches for automatic

operation and manual operation through ondash Bocatech switches

• PEX, freshwater system plumbing

Electrical

- 60 amp battery charger
 (1) with separate 30 amp shore cord, 50'
- Anchor light/navigation lights
- Batteries, Odyssey Group 31. One per engine and (2) additional house batteries
- Battery distribution panel with battery cutoff and charging system breakers
- Battery voltage display
- Color-coded, labeled and numbered wiring system
- LED multi-color lighting, in interior console under gunwale and bilge
- Push button switching with backlit switch labeling

Console/Seating

- Armrests for forward lounge seating
- Black acrylic helm
 panel for flush mount
 electronics installation
- Coaming bolsters (white, Boltaflex)
- Compass, flush mounted at helm, lighted
- Console seating with
 integrated drink box

storage with (2) Gemlux cup/rod holders

V-28

- Electrical panel door for easy access to backside of helm and electronics equipment
- Edson stainless steering wheel with power knob
- Fiberglass entry door to console w/stainless locking door hardware
- Fiberglass helm pod
- Flip-up bench seat with handles and access to bilge
- Flush mounted cup holders on helm (4)
- Glove box to port with USB and USB-C combo charging units and 12V plug
- Polished aluminum fabricated leaning post w/ removable backrest, (5) Gemlux rod holders, (4) cup holders, (3) grab rails, under-seat storage, cooler slide and Yeti 110 Tundra
- Recessed fiberglass footrest with storage

Deck

- Aft fishboxes port and starboard storage box plumbed to Y-valve with Whale Gulper pump
- Center storage box w/ integrated trolling motor battery platform
- Durable white outdoor

upholstery for console seat and helm seat

- Fresh/salt water wash
 down with diverter valve
- Hose bib located under gunwale for fresh/salt water washdown with powder coated hose holder
- Heavy duty gasketing for all hatches with installation detail molded in for tight seal
- Port and starboard rod storage with reel pads
- Pressurized live wells with fiberglass lids, port and starboard, 25 gallons
- Rod holders, cockpit coaming, (6) stainless Gemlux
- Self-bailing cockpit with large cockpit scuppers
- Stainless 8" pop-up stern spring and forward cleats
 (6)
- Stainless steel gas pistons
 on deck hatches
- Side storage lockers port and starboard

Delivery

 (1) R & R Designs 2-step emergency boarding ladder installed in deck plate



Length, hull 28' 1" (8.56 meters)

Beam, overall with rub rail (B.O.A.) 9' 3" (2.82 meters)

Freeboard

at bow (top of toe rail) 30.5" (.77 meters) at stern (top of cap) 22.5" (.57 meters)

Draft

engines up, full load 18" (.46 meters) engines down, jackplate up 22" (.56 meters)

Weight (single V10 400)

dry weight 6,930 pounds (3,143 kilograms) half load 7,160 pounds (3,248 kilograms) full load 7,942 pounds (3,602 kilograms)

Deadrise (at transom) 18.0°

Fuel capacity*

130 gallons (492 liters)

Freshwater capacity

28 gallons (106 liters)

Max engine HP 600 hp

Live well (transom)

(2) 25 gallon each, AFT (95 liters)(1) 28 gallon, FWD (106 liters

OPTIONAL Equipment

ENGINE OPTIONS

- Single Mercury V10 400hp Verado AMS Cold Fusion White w/Mercury Electric Steering and Heavy Duty Dometic jack plate
- Twin Mercury V6 225hp 4 Stroke CMS Cold Fusion White w/Optimus Steering and Dometic jack plates
- Twin Mercury V8 300hp 4 Stroke CMS Cold Fusion White w/Optimus Steering and Dometic jack plates
- Single Yamaha V8 450hp XTO Offshore White w/Electric Steering and Heavy Duty jack plate
- Twin Yamaha 14 200hp White w/Electro-hydraulic Steering, Helm Master EX Joystick and Dometic jack plates

CUSTOM TOP OPTIONS

- Fiberglass hardtop with polished aluminum supports, aft/fwd facing (2) molded-in Lumitec Mirage spreader lights, (5) rod rocket launcher, molded-in overhead electronics pod, molded-in radar pod, overhead lighting and (2) recessed speakers
- Stand-on console 2nd station with synthetic teak decking on console, (4) recessed speakers, (5) rod rocket launcher, trim tab control, compass, 12" MFD, dash cover, jack plates and engine trim paddle switch mounted on steering column (specify synthetic teak colors)
- Delete molded radar pod
- Outrigger bases, Gemlux Bluewater System
- Outrigger poles, Gemlux, 18' telescoping (specify white/black)
- Outrigger poles, Gemlux, internally rigged, 18' (specify white/black)
- Underside hardtop gelcoat (specify color)
- Powder coating package (white/black/grey)
- Lumitec Razor light bars (2) mounted forward hardtop

FISHING ACCESSORIES

е	Trolling Motor, Minn Kota Riptide Instinct Quest 36V 60"
	w/60Ah lithium battery, charger and custom install
	Trolling Motor, Minn Kota Terrova Quest 36V 60"
	w/60Ah lithium battery, charger and custom install
	Trolling Motor, Power Pole Move PV 36V 60" (white/black)
	w/60Ah lithium battery, charger and custom install
	Power Pole, Blade Series hydraulic anchor 10' (white (black) (see b)
	(white/black) (each)
	Backup live well pump, Hooker electric, 2,500gph
g ,	w/variable speed controller at helm
	Electric reel outlets, 12V (each)
	Rod holders, swivel Gemlux (each)
	Rod holders, additional Gemlux (each)
hts,	(specify console, lounge, coaming)
ood,	Cup/rod holders Gemlux (each)
	Live well, pressurized at bow (28 gallons)
	Clear transom live well lid w/non skid (each)
	(specify locations)
r,	Light only, for live wells (each)
S	(specify aft and/or bow live wells)
nn	Convert forward port storage box to rod locker
	Convert forward starboard storage box to rod locker
	GELCOAT AND PAINT
	Bottom paint
	Hull color, gelcoat, light color (KG, SB, BB)
	Hull color, gelcoat, two-tone at chine, light color
	Hull color, gelcoat, dark color (VG, NG, FB, SS, SG)
	Hull color, gelcoat, two-tone, dark color at chine
	Live well color Aristo Blue (each)
	Topside gelcoat, all topsides including exterior console, deck
	liner and deck boxes (specify light color)

V-28

Engine paint, center accent panels (specify color) (each) Custom outboard paint package	UPHO
CONSOLE Acrylic ¹ / ₂ windshield Costa Clear, full isinglass (n/a without hardtop) ProCurve solid curved glass ¹ / ₂ enclosure ProCurve solid curved glass enclosure for helm (n/a without hardtop) Edson steering wheel with power knob, carbon fiber Edson steering wheel with power knob, black finish	seatin Costa Costa Trolli Diam Diam Upgra with pipin
Edson steering wheel, carbon fiber and teak SEATING Fiberglass helm seat module w/upholstered bench seat,	ENHA Engir Engir
cooler slide, custom Valhalla fiberglass cooler and tackle drawer Release Marine teak armrests for fiberglass helm seat module w/upholstered bench seat	Creque Cr
 Release Marine teak common seat w/ ladder backrests (3), outboard teak armrests and flip up bolsters (3) for upgraded fiberglass helm seat module 	 Faux Faux Deck Head
Release Marine teak bench seat w/bench style backrest, outboard teak armrests and flip up bolsters (3) for upgraded fiberglass helm seat module	deck

Llebroc Billfish 56 Helm bench seat w/armrests (3) and flip up bolsters (2) for upgraded helm seat module

Upgraded custom fiberglass cooler IPO Yeti 110 for STD leaning post

Forward casting deck seating cushions w/aluminum backrests and handrail

Release Marine, upgraded teak backrests for forward casting deck seating

UPHOLSTERY

	Costa Marine cover package to include console and helm seating (white/grey/toast/black)
	Costa Marine, full boat cover (white/grey/toast/black)
	Costa Marine, engine covers (white/grey/toast/black)
	Trolling motor cover
	Diamond/Bentley stitching
	Diamond/Bentley stitching, double
	Upgraded upholstery for seating and coaming
	with optional colors, Sunbrella (specify - main, inset,
	piping and stitching color)
	ENHANCEMENTS AND CONVENIENCE
	Engine flush system, Reverso automatic (twin engines only)
	Engine flush inlet (single engine)
	Extra battery, additional Odyssey Group 31 (each)
	(required for upgraded entertainment package)
	Release Marine teak helm pod
	Faux teak helm pod
S	Faux teak toe rail
r	Deck box LED lighting to include all deck and coaming boxes
	Head w/built-in 6.5 gal. tank, direct overboard and
st,	deck fitting pump out
	Underwater lights (2)
d	Trailer, aluminum
d	Swim platform w/ladder (specify port/stbd)
	Water delivery kit *USCG Compliance items including fire extinguishers, flare kit, life jackets
	with stowage bag, and ring buoy. Fortress anchor with a custom rode,
ests	stainless steel chain, 200' rope, and (1) 25' coiled washdown hose.
~~~~	Also includes Shurhold boat maintenance kit, first aid kit, 5 gallon bucket, fenders with lines, and 6 dock lines
	Permateek decking (grey over black, tan over black or
	custom / specify location(s) - lower deck, fwd deck, aft deck)

<ul> <li>Synthetic teak decking (grey over black or tan over black or custom / specify location(s) - lower deck, fwd deck, aft deck)</li> <li>Synthetic teak helm pad, removable w/snaps and Valhalla logo (Mocha or Grey Over Black)</li> </ul>
ELECTRONIC PACKAGES Garmin package, factory installed (includes sonar module, 1kW B275 LHW transducer and card reader) Garmin MFD, dual 16" 8616 Garmin MFD, dual 19" 9219 Garmin MFD, single 22" 9222 Garmin radar, Open Array HD3 4' 12kW Garmin radar, Radome 18 XHD3 Simrad package, factory installed (includes 5100 sounder
<ul> <li>module, 1kW B275 LHW transducer, card reader and Navionics Platinum + Chart) <ul> <li>Simrad MFD, dual 16" NSO Evo3S</li> <li>(specify region - East, South, or West)</li> <li>Simrad MFD, single 19" NSO Evo3S</li> <li>(specify region - East, South, or West)</li> <li>Simrad radar, Halo 20 50W/4' Open Array</li> <li>Simrad radar, Halo 20, Radome</li> </ul> </li> </ul>
<ul> <li>Autopilot core kit (system dependent)</li> <li>FLIR thermal camera, fixed MD-625</li> <li>Siyonx low light camera, Nightwave (white/black)</li> <li>ICOM VHF Radio, M410BB (non-hardtop boats and tower)</li> <li>ICOM VHF Radio, Tower Command Mic</li> <li>ICOM VHF Radio, M510 (hardtop required)</li> <li>Entertainment package (Fusion MS-RA670 stereo, (2) JL Audio 8.8" &amp; (4) 7.7" white Sport Grille speakers, M800/8 amplifier, Sirius, &amp; AM/FM antenna) (not including additional speakers when hardtop option is selected)</li> </ul>
<ul> <li>(specify classic/Sport Grilles; white/titanium)</li> <li>Upgraded entertainment package (Fusion MS-RA670 stereo,</li> <li>(2) JL Audio 8.8" &amp; (6) 7.7" white Sport Grille speakers,</li> <li>M600/6 &amp; M700/5 amplifiers, 8" subwoofer, Sirius &amp; AM/FM antenna) (not including additional speakers when hardtop option is selected) (specify classic/Sport Grilles; white/titanium)</li> </ul>





For the most up to date information on the new V-28, scan this QR Code.







Please contact Valhalla Boatworks for more information about any of these models.

## Phone: 609.296.6000 • Fax: 609.296.3956 valhallaboatworks.com

ONE YEAR LIMITED WARRANTY Valhalla Boatworks provides a 12 month limited warranty to the original purchaser. Certain restrictions apply. Ask your dealer for a copy.

The right is reserved to make changes, without notice, at any time, in equipment, materials, prices and specifications. Accommodation drawings and photos may show optional equipment. Performance may vary depending upon conditions.